



- Motivation
- Real World Clock Sources, Hardware and Applications
- Clock Synchronization in Distributed Systems
- Theory of Clock Synchronization
- Protocol: PulseSync





5/2

Motivation

- Logical Time ("happened-before")
 - Determine the order of events in a distributed system
 - Synchronize resources
- Physical Time
 - Timestamp events (email, sensor data, file access times etc.)
 - Synchronize audio and video streams
 - Measure signal propagation delays (Localization)
 - Wireless (TDMA, duty cycling)
 - Digital control systems (ESP, airplane autopilot etc.)







Properties of Clock Synchronization Algorithms

- External vs. internal synchronization
 - External sync: Nodes synchronize with an external clock source (UTC)
 - Internal sync: Nodes synchronize to a common time
 - to a leader, to an averaged time, ...
- One-shot vs. continuous synchronization
 - Periodic synchronization required to compensate clock drift
- · Online vs. offline time information
 - Offline: Can reconstruct time of an event when needed
- Global vs. local synchronization (explained later)
- Accuracy vs. convergence time, Byzantine nodes, ...



5/7

World Time (UTC)

- Atomic Clock
 - UTC: Coordinated Universal Time
 - SI definition 1s := 9192631770 oscillation cycles of the caesium-133 atom
 - Clocks excite these atoms to oscillate and count the cycles
 - Almost no drift (about 1s in 10 Million years)
 - Getting smaller and more energy efficient!

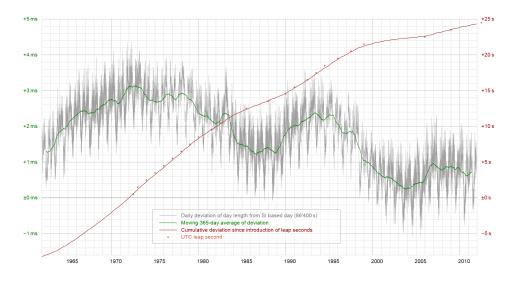




5/6

5/5

Atomic Clocks vs. Length of a Day



Access to UTC

- Radio Clock Signal
 - Clock signal from a reference source (atomic clock) is transmitted over a long wave radio signal
 - DCF77 station near Frankfurt, Germany transmits at 77.5 kHz with a transmission range of up to 2000 km
 - Accuracy limited by the propagation delay of the signal, Frankfurt-Zurich is about 1ms
 - Special antenna/receiver hardware required



5

What is UTC, really?

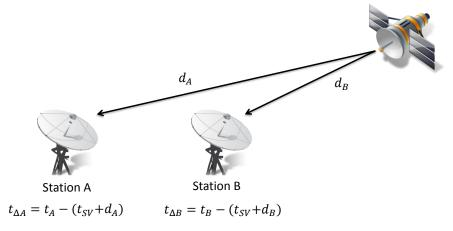
- International Atomic Time (TAI)
 - About 200 atomic clocks
 - About 50 national laboratories
 - Reduce clock skew by comparing and averaging
 - UTC = TAI + UTC leap seconds (irregular rotation of earth)



- USNO Time
- USNO vs. TAI difference is a few nanoseconds



Comparing (and Averaging)



$$t_{\Delta} = t_{\Delta B} - t_{\Delta A} = t_B - (t_{SV} + d_B) - t_A + (t_{SV} + d_A) = t_B - t_A + d_A - d_B$$

Global Positioning System (GPS)

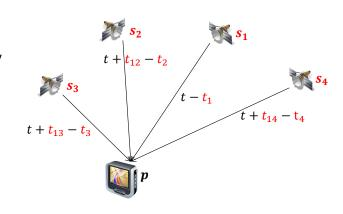
- Satellites continuously transmit own position and time code
- Line of sight between satellite and receiver required
- Special antenna/receiver hardware required
- Time of flight of GPS signals varies between 64 and 89ms
- Positioning in space and time!
- What is more accurate, GPS or Radio Clock Signal?

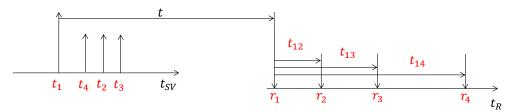


GPS Localization

5/9

Assuming that time of GPS satellites is correctly synchronized...





/11 5/1

GPS Localization

$$\left\| \frac{s_1 - \mathbf{p}}{c} \right\| = t - t_1$$

$$\left\| \frac{s_2 - \mathbf{p}}{c} \right\| = t + t_{12} - t_2$$

$$\left\| \frac{s_3 - \mathbf{p}}{c} \right\| = t + t_{13} - t_3$$

$$\vdots$$

$$\left\| \frac{s_n - \mathbf{p}}{c} \right\| = t + t_{1n} - t_n$$

c = speed of light

Find least squares solution in t and p


Alternative (Silly) Clock Sources

- AC power lines
 - Use the magnetic field radiating from electric AC power lines
 - AC power line oscillations are extremely stable (drift about 10 ppm, ppm = parts per million)
 - Power efficient, consumes only 58 μW
 - Single communication round required to correct phase offset after initialization

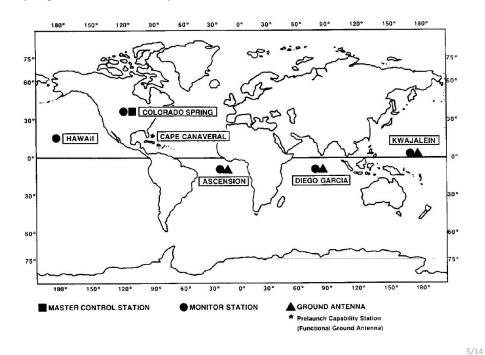


Sunlight

- Using a light sensor to measure the length of a day
- Offline algorithm for reconstructing global timestamps by correlating annual solar patterns (no communication required)



Keeping GPS Satellites synchronized



5/13

Clock Devices in Computers


- Real Time Clock (IBM PC)
 - Battery backed up
 - 32.768 kHz oscillator + Counter
 - Get value via interrupt system
- **HPET (High Precision Event Timer)**
 - Oscillator: 10 Mhz ... 100 Mhz
 - Up to 10 ns resolution!
 - Schedule threads
 - Smooth media playback
 - Usually inside Southbridge



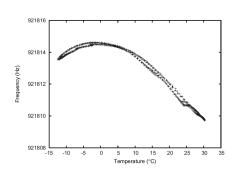


Clock Drift

 Clock drift: random deviation from the nominal rate dependent on power supply, temperature, etc.



• E.g. TinyNodes have a maximum drift of 30-50 ppm (parts per million)



This is a drift of up to 50µs per second or 0.18s per hour

Propagation Delay Estimation (NTP)

• Measuring the Round-Trip Time (RTT)

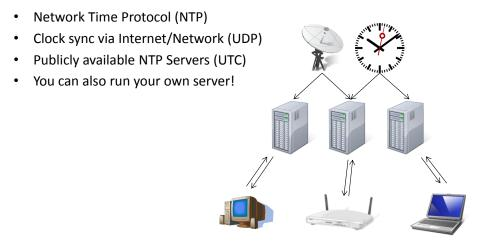


• Propagation delay δ and clock skew Θ can be calculated

$$\delta = \frac{(t_4 - t_1) - (t_3 - t_2)}{2}$$

$$\Theta = \frac{(t_2 - (t_1 + \delta)) - (t_4 - (t_3 + \delta))}{2} = \frac{(t_2 - t_1) + (t_3 - t_4)}{2}$$

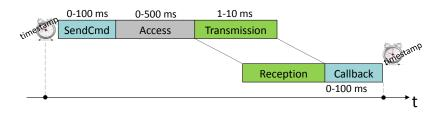
Clock Synchronization in Computer Networks



· Packet delay is estimated to reduce clock skew

Messages Experience Jitter in the Delay

Problem: Jitter in the message delay
 Various sources of errors (deterministic and non-deterministic)




5/18

Solution: Timestamping packets at the MAC layer
 → Jitter in the message delay is reduced to a few clock ticks

5/19 5/2

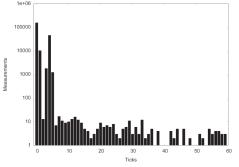
Jitter Measurements

- · Different radio chips use different paradigms
 - Left is a CC1000 radio chip which generates an interrupt with each byte.
 - Right is a CC2420 radio chip that generates a single interrupt for the packet after the start frame delimiter is received.



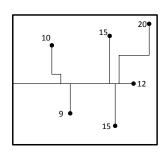


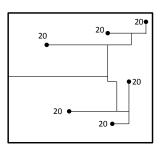
- In wireless networks propagation can be ignored (<1μs for 300m).
- Still there is quite some variance in transmission delay because of latencies in interrupt handling (picture right).



Hardware Clock Distribution

• Synchronous digital circuits require all components to act in sync





- The bigger the clock skew, the longer the clock period
- The clock signal that governs this rhythm needs to be distributed to all components such that skew and wire length is minimized
- Optimize routing, insert buffers (also to improve signal)

Clock Synchronization in Computer Networks (PTP)

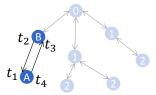
- Precision Time Protocol (PTP) is very similar to NTP
- Commodity network adapters/routers/switches can assist in time sync by timestamping PTP packets at the MAC layer
- Packet delay is only estimated on request
- Synchronization through one packet from server to clients!
- Some newer hardware (1G Intel cards, 82580) can timestamp any packet at the MAC layer
- Achieving skew of about 1 microsecond

Clock Synchronization Tricks in Wireless Networks

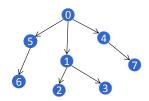
- Reference Broadcast Synchronization (RBS) ← → Synchronizing atomic clocks
 - · Sender synchronizes set of clocks



- Time-sync Protocol for Sensor Networks (TPSN) ←→ Network Time Protocol
 - Estimating round trip time to sync more accurately

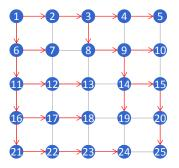


- Flooding Time Synchronization Protocol (FTSP) ← → Precision Time Protocol
 - Timestamp packets at the MAC Layer to improve accuracy



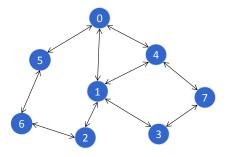
Best tree for tree-based clock synchronization?

- Finding a good tree for clock synchronization is a tough problem
 - Spanning tree with small (maximum or average) stretch.
- Example: Grid network, with $n = m^2$ nodes.
- No matter what tree you use, the maximum stretch of the spanning tree will always be at least m (just try on the grid).
- In general, finding the minimum max stretch spanning tree is a hard problem, however approximation algorithms exist.



Clock Synchronization Tricks (GTSP)

- Synchronize with all neighboring nodes
 - Broadcast periodic time beacons, e.g., every 30 s
 - No reference node necessary
- How to synchronize clocks without having a leader?
 - Follow the node with the fastest/slowest clock?
 - Idea: Go to the average clock value/rate of all neighbors (including node itself)

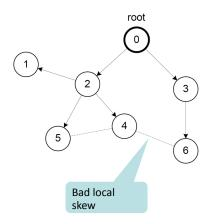


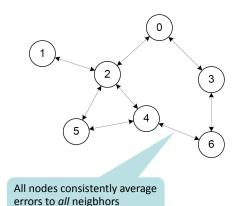
5/25

Variants of Clock Synchronization Algorithms

Tree-like Algorithms e.g. FTSP

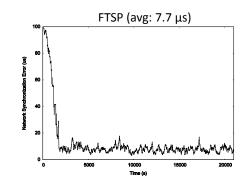
Distributed Algorithms e.g. GTSP

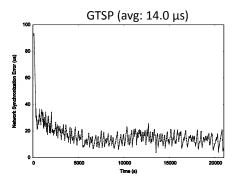




FTSP vs. GTSP: Global Skew

- Network synchronization error (global skew)
 - Pair-wise synchronization error between any two nodes in the network

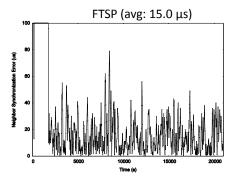


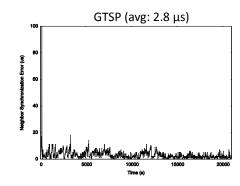


7 5/2

FTSP vs. GTSP: Local Skew

- Neighbor Synchronization error (local skew)
 - Pair-wise synchronization error between neighboring nodes
- Synchronization error between two direct neighbors:

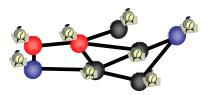




Theory of Clock Synchronization

- Given a communication network
 - 1. Each node equipped with hardware clock with drift
 - 2. Message delays with jitter

worst-case (but constant)



- Goal: Synchronize Clocks ("Logical Clocks")
 - Both global and local synchronization!

Global vs. Local Time Synchronization

Common time is essential for many applications:

 Global
 Assigning a timestamp to a globally sensed event (e.g. earthquake)

 Local
 Precise event localization (e.g. shooter detection, multiplayer games)
 Local
 TDMA-based MAC layer in wireless networks

5/29 5/30

Coordination of wake-up and sleeping times (energy efficiency)

Time Must Behave!

Local

• Time (logical clocks) should not be allowed to stand still or jump





- Let's be more careful (and ambitious):
- Logical clocks should always move forward
 - Sometimes faster, sometimes slower is OK.
 - But there should be a minimum and a maximum speed.
 - As close to correct time as possible!

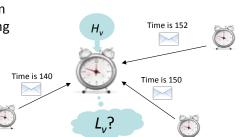
Formal Model

- Hardware clock $H_{\nu}(t) = \int_{[0,t]} h_{\nu}(\tau) d\tau$ with clock rate $h_{\nu}(t) \in [1-\epsilon, 1+\epsilon]$
- Logical clock $L_{\nu}(\cdot)$ which increases at rate at least 1 and at most β
- Message delays ∈ [0,1]
- Employ a synchronization algorithm to update the logical clock according to hardware clock and messages from neighbors

Clock drift ϵ is typically small, e.g. $\epsilon \approx 10^{-4}$ for a cheap quartz oscillator

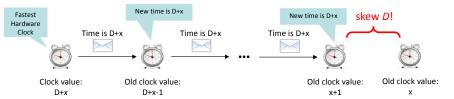
Logical clocks with rate less than 1 behave differently ("synchronizer")

Neglect fixed share of delay, normalize jitter



Synchronization Algorithms: An Example ("Amax")

- Question: How to update the logical clock based on the messages from the neighbors?
- Allow $\beta = \infty$
- Idea: Minimizing the skew to the fastest neighbor
 - Set the clock to the maximum clock value received from any neighbor (if larger than local clock value)
 - forward new values immediately
- Optimum global skew of about D
- Poor local property
 - First all messages take 1 time unit...
 - ...then we have a fast message!

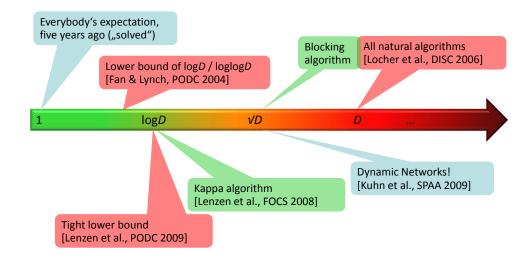


5/33

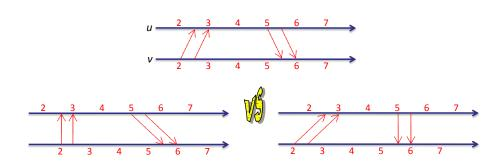
Synchronization Algorithms: A^{\max}

- The problem of A^{max} is that the clock is always increased to the maximum value
- Idea: Allow a constant slack y between the maximum neighbor clock value and the own clock value
- The algorithm $A^{max'}$ sets the local clock value $L_i(t)$ to $L_{i(t)} \coloneqq \max(L_i(t), \max_{j \in N_i} L_j(t) \gamma)$
 - \rightarrow Worst-case clock skew between two neighboring nodes is still $\Theta(D)$ independent of the choice of γ !
- How can we do better?
 - Adjust logical clock speeds to catch up with fastest node (i.e. no jump)?
 - Idea: Take the clock of all neighbors into account by choosing the average value?

Local Skew: Overview of Results



Enforcing Clock Skew



- Messages between two neighboring nodes may be fast in one direction and slow in the other, or vice versa.
- A constant skew between neighbors may be "hidden".
- In a path, the global skew may be in the order of D/2.

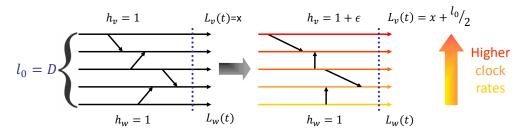
Local Skew: Upper Bound

- Surprisingly, up to small constants, the $\Omega(\log_{(\beta-1)/\epsilon} D)$ lower bound can be matched with clock rates $\in [1,\beta]$ (tough part, not included)
- We get the following picture [Lenzen et al., PODC 2009]:

max rate eta	1+ ϵ	1+ $\Theta(\epsilon)$	1+√€	2	large
local skew	∞	$\Theta(\log D)$	$\Theta(\log_{1/\epsilon} D)$	$\Theta(\log_{1/\epsilon} D)$	$\Theta(\log_{1/\epsilon} D)$
		We can have both smooth and accurate clocks!		\dots because too large clock rates will amplify the clock drift ϵ .	

• In practice, we usually have $1/\epsilon \approx 10^4 > D$. In other words, our initial intuition of a constant local skew was not entirely wrong! \odot

Local Skew: Lower Bound



- Add $l_0/2$ skew in $l_0/2\epsilon$ time, messing with clock rates and messages
- Afterwards: Continue execution for $\frac{l_0}{4(\beta-1)}$ time (all $h_x=1$)
 - \rightarrow Skew reduces by at most $\frac{l_0}{4} \rightarrow$ at least $\frac{l_0}{4}$ skew remains
 - \rightarrow Consider a subpath of length $l_1 = l_0 \cdot \epsilon_{2(\beta-1)}$ with at least $l_1/4$ skew
 - \rightarrow Add $l_1/2$ skew in $l_1/2\epsilon = l_0/4(\beta-1)$ time \rightarrow at least $3/4 \cdot l_1$ skew in subpath

5/38

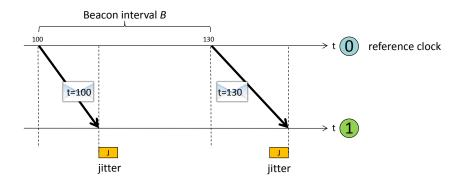
• Repeat this trick (+½,-¼,+½,-¼,...) $\log_{2(\beta-1)/\epsilon} D$ times

Theorem: $\Omega(\log_{\beta^{-1}/\epsilon} D)$ skew between neighbors

Back to Practice: Synchronizing Nodes

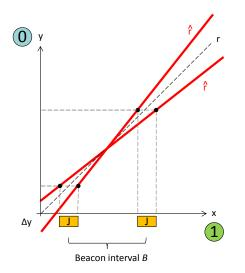
5/37

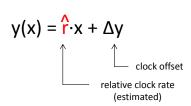
Sending periodic beacon messages to synchronize nodes



How accurately can we synchronize two nodes?

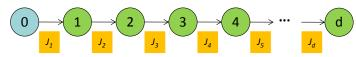
Message delay jitter affects clock synchronization quality





Multi-hop Clock Synchronization

Nodes forward their current estimate of the reference clock Each synchronization beacon is affected by a random jitter J



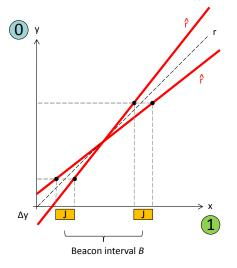
 Sum of the jitter grows with the square-root of the distance $stddev(J_1 + J_2 + J_3 + J_4 + J_5 + ... J_d) = Vd \times stddev(J)$

Single-hop: Multi-hop:
$$|\hat{y}-y| \sim \frac{J}{\sqrt{k}} \qquad |\hat{y}-y| \sim \frac{J\sqrt{d}}{\sqrt{k}}$$

Multi-hop:

Clock Skew between two Nodes

Lower Bound on the clock skew between two neighbors



Error in the rate estimation:

- Jitter in the message delay
- Beacon interval
- Number of beacons k

$$|\hat{r} - r| \sim \frac{J}{Bk\sqrt{k}}$$

Synchronization error:

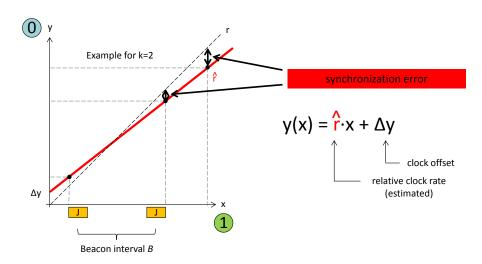
$$|\hat{y} - y| \sim \frac{J}{\sqrt{k}}$$

5/42

5/41

Linear Regression (e.g. FTSP)

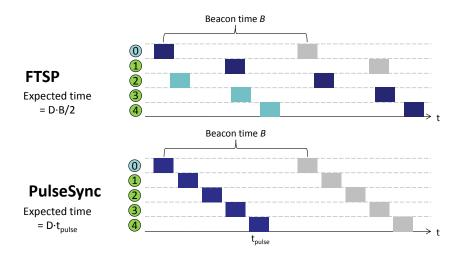
FTSP uses linear regression to compensate for clock drift Jitter is amplified before it is sent to the next hop



5/43 5/44

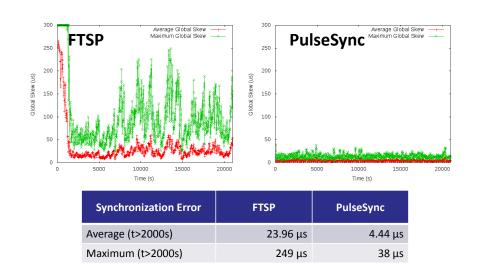
The PulseSync Protocol

- Send fast synchronization pulses through the network
 - Speed-up the initialization phase
 - Faster adaptation to changes in temperature or network topology



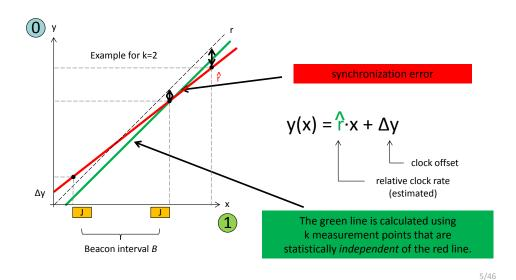
FTSP vs. PulseSync

- Global Clock Skew
 - Maximum synchronization error between any two nodes



The PulseSync Protocol (2)

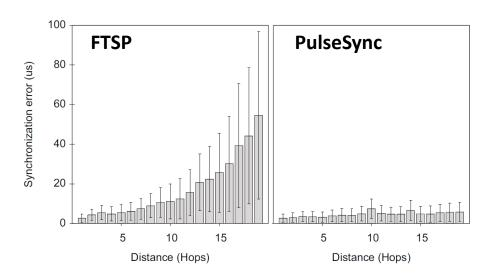
- Remove self-amplification of synchronization error
 - Fast flooding cannot completely eliminate amplification



FTSP vs. PulseSync

5/45

• Sychnronization Error vs. distance from root node



Credits

- Approximation algorithms for minimum max stretch spanning tree, e.g. Emek and Peleg, 2004.
- More credits to come

